EMT-1200-SSH

Magnetic

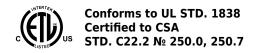
Outdoor Stainless Steel Enclosure

Multi Tap: 12-15VAC

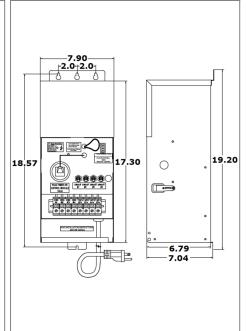
Total Wattage: **1200W max** Input Voltage: **120V 60Hz**

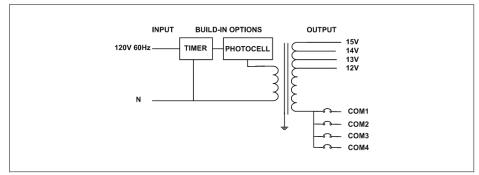












Transformer

Temperature class B(130°C)

Input leads: Line cord

Output leads: Terminal Block

Magnetic manually reset secondary breaker 25A per circuit

Timer and photocell build in options

Housing

The actual transformer 1200W is encapsulated in the enclosure

The enclosure is Stainless Steel, NEMA 3R rated

Wiring compartment has 6 knockouts sizes for 3/8 inch screw cable connectors

Enclosure Temperature does not exceed 75°C at 45°C ambient and fully loaded

Dimensions (inch): H = 19.2, W = 7.9, D = 7.04

Weight (LBs): 4.5

Electrical Parameters

120V 60Hz	
: 10A	
12/ 13/ 14/ 15V	/AC
11.5/ 12.4/ 13.4/ 14.2VAC	
1200W	Max. per circuit: 300W
25/ 23/ 21/ 20A per circuit.	
94%	
0.05%	
	: 10A 12/ 13/ 14/ 15V 11.5/ 12.4/ 13. 1200W 25/ 23/ 21/ 20A 94%

Mailing Address: 646 Flinn Ave. Unit B, Moorpark , CA 93021 Tech support: Arik Nirenberg phone: 818-904-3309 Fax: 818 904 3327 info@emcod.com techsupport@emcod.com